GENTEX

Commander³ Series **Selectable Candela Evacuation Signals**

Applications

The Commander³ Series is a low profile strobe and horn/strobe combination that offers dependable audible and visual alarms and the lowest current available.

The GE3 Series 24VDC offers tamperproof field selectable candela options of 15, 30, 60, 75, and 110 candela. The 12VDC offers tamperproof field selectable candela options of 15, 30, 60, and 75 candela.

The Commander³ Series horn offers a continuous or synchable temporal three in 2400Hz and mechanical tone, a chime and whoop tone. All tones are easy for the professional to change in the field by using switches.

The GE3 Series has a minimal operation current and has a minimum flash rate of 1Hz regardless of input voltage.

The Commander³ Series is shipped with the standard 4" metal mounting plate which incorporates the popular Super-Slide[™] feature that allows the installer to easily test for supervision. The product also features a locking mechanism which secures the product to the bracket without any screws showing.

The Commander³ also features the *Checkmate*[™] - Instant Voltage Verification feature which allows the installer to check the voltage drop draw and match it to the blueprint.

The GE3 Series appliances are UL 464 and UL 1971, listed for use with fire protective systems and are warranted for three years from date of purchase.

Standard Features

- Nominal voltage 12VDC and 24VDC
- 24VDC units have field selectable candela options of 15, 30, 60, 75, and 110 candela
- 12VDC units have field selectable candela options of 15, 30, 60, and 75 candela
- GEH horn is available in 12VDC or 24VDC
- Super-Slide[™] Bracket Ease of Supervision Testing
 Checkmate[™] Instant Voltage Verification
- Unit Dimensions: 5" high x 4.5" wide x 2.5" deep
- Synchronize strobe and/or horn with Gentex Series Control Module (12VDC product must use the AVSM Module)
- Prewire entire system, then install signals
- Lower installation and operating costs
- Input terminals 12 to 18 AWG
- Switch selection for high or low dBA
- Switch for chime, whoop, mechanical and 2400Hz tone
- Tamperproof re-entrant grill
- Switch for continuous or temporal 3 (not available on whoop tone)

GEC3/GES3 12 & 24 VDC SERIES



Product Listings SIGNALING







- UL 464 & UL 1971 Listed
- CAN/ULC S526-M87 Listed

ULSZ7.S3406 Listed (GEC3-24, **GEH24 & GEH12)**

- FM Approved
- CSFM: 7135-0569:122 (GEC3-24 & GEH-24) 7125-0569:123 (GES3-24) 7125-0569:129 (GES3-12)

7135-0569:130 (GEC3-12 & GEH-12)

- BS+A/MEA: 285-91-E (GEC3-24 & GES3-24) 580-06-E (GEC3-12 & GES3-12)
- BFP (City of Chicago)

Product Compliance

- NFPA 72
- · Americans with Disabilities Act (ADA)



- Surface mount with the GSB (Gentex Surface Mount Box)
- Silence horn while strobes remain flashing
- Wide voltage range 8-17.5VDC (12VDC units) 16-33VDC or FWR (24VDC units)
- · Faceplate available in red or off-white

GEH 12VDC or 24VDC Low Profile Evacuation Horn

Model Number	Part Number	Nominal Voltage	Reverberant dBA @ 10ft., per UL 464	In Anechoic Room dBA @10ft.
GEH12-R	904-1239-002	12VDC	62-82	100
GEH12-W	904-1241-002	12VDC	62-82	100
GEH24-R	904-1205-002	24VDC	62-82	100
GEH24-W	904-1207-002	24VDC	62-82	100

GES3 12VDC or 24VDC Selectable Candela Low Profile Evacuation Strobe

Model Number	Part Number	Nominal Voltage	Candela (UL 1971)
GES3-12WR	904-1235-002	12 VDC	15, 30, 60, 75
GES3-12WW	904-1237-002	12 VDC	15, 30, 60, 75
GES3-12PWR	904-1236-002	12 VDC	15, 30, 60, 75
GES3-12PWW	904-1238-002	12 VDC	15, 30, 60, 75
GES3-24WR	904-1321-002	24 VDC	15, 30, 60, 75, 110
GES3-24WW	904-1319-002	24 VDC	15, 30, 60, 75, 110
GES3-24PWR	904-1322-002	24 VDC	15, 30, 60, 75, 110
GES3-24PWW	904-1320-002	24 VDC	15, 30, 60, 75, 110

Model Designations:				
W = Wall mount				
R = Red faceplate				
Model Designations: W = Wall mount R = Red faceplate W = Off-white faceplate P = Plain (no lettering)				
P = Plain (no lettering)				

All units are available in plain (no lettering). When ordering add a "P" to the end of the model number. Plain units are non-returnable.

ALERT bezel available AGENT bezel available.

GEC3 12VDC or 24VDC Selectable Candela Low Profile Evacuation Horn/Strobe

Model Number	Part Number	Nominal Voltage	Candela (UL 1971)	Reverberant dBA @ 10ft., per UL 464	In Anechoic Room dBA @ 10ft.
GEC3-12WR	904-1231-002	12 VDC	15, 30, 60, 75	62-82	100
GEC3-12WW	904-1233-002	12 VDC	15, 30, 60, 75	62-82	100
GEC3-12PWR	904-1232-002	12 VDC	15, 30, 60, 75	62-82	100
GEC3-12PWW	904-1234-002	12 VDC	15, 30, 60, 75	62-82	100
GEC3-24WR	904-1317-002	24 VDC	15, 30, 60, 75, 110	62-82	100
GEC3-24WW	904-1315-002	24 VDC	15, 30, 60, 75, 110	62-82	100
GEC3-24PWR	904-1318-002	24 VDC	15, 30, 60, 75, 110	62-82	100
GEC3-24PWW	904-1316-002	24 VDC	15, 30, 60, 75, 110	62-82	100

GE3-12 Product Strobe Current Ratings						
Candela	Candela 15cd 30cd 60cd 75cd					
12VDC	106mA	131mA	186mA	237mA		
UL Max ¹	163mA	212mA	331mA	436mA		

GE3-24 Product Strobe Current Ratings							
Candela	Candela 15cd 30cd 60cd 75cd 110cd						
24VDC	55mA	63mA	88mA	112mA	136mA		
UL Max ¹	78mA	96mA	137mA	180mA	224mA		

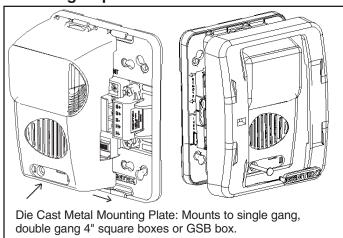
GE3-12 Product Horn Current Ratings					
Horn Mode	Minimum dBA @ 10ft., per UL 464 (HIGH)	@ 10ft., per UL 464 (LOW)	Regulated 12VDC Max. Operating @ High Setting (mA)		
Temp 3 2400Hz	76	69*	29		
Temp 3 Mechanical	75	68*	26		
Temp 3 Chime	62*	60*	13		
Continuous 2400Hz	79	74*	29		
Continuous Mechanical	78	72*	26		
Continuous Chime	63*	61*	13		
Whoop	78	71*	55		

GE3-24 Product Horn Current Ratings					
Horn Mode	Minimum dBA @ 10ft., per UL 464 (HIGH)	Minimum dBA @ 10ft., per UL 464 (LOW)	Regulated 24VDC Max. Operating @ High Setting (mA)		
Temp 3 2400Hz	78	71*	28		
Temp 3 Mechanical	76	70*	25		
Temp 3 Chime	70*	66*	15		
Continuous 2400Hz	81	74*	28		
Continuous Mechanical	80	72*	25		
Continuous Chime	70*	66*	15		
Whoop	82	69*	56		

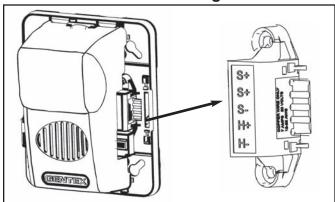
NOTES:

- To obtain the horn/strobe current draw, add the strobe current draw and the horn current draw.
- Operating temperature: 32°to 120°F (0° to 49° C). The GE3 Series is not listed for outdoor use.
- The sound output for the temporal 3 tone is rated lower since the time the horn is off is averaged into the sound output rating. While the horn is producing a tone in the temporal 3 mode its sound pressure is the same as the continuous mode.
- For nominal and peak current across UL regulated voltage range for filtered DC power and unfiltered (FWR [Full Wave Rectified]) power, see installation manual. 12VDC models are DC only.
- · Gentex does not recommend using a coded or pulsing signaling circuit with any of our strobe products (see Technical Bulletin 014).
- *Operating the horn in this mode at this voltage will result in not meeting the minimum UL reverberant sound level required for public mode fire protection service. These settings are acceptable only for private mode fire alarm use. Use the high dBA setting for public mode application (not applicable when using the chime tone. The chime tone is always private mode).
- 1 RMS current ratings are per UL average RMS method. UL max current rating is the maximum RMS current within the listed voltage range (16-33VDC for 24VDC units) (8-17VDC for 12VDC units). For strobes the UL max current is usually at the minimum listed voltage (16VDC for 24VDC units) (8VDC for 12VDC units). For audibles the max current is usually at the maximum listed voltage. For unfiltered FWR ratings, see installation manual.

Mounting Super-Slide™

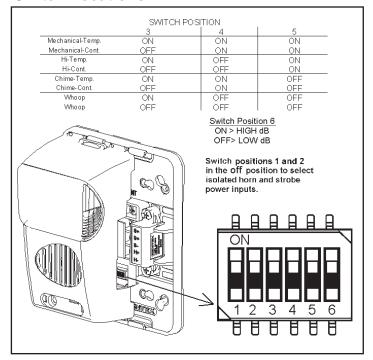


Checkmate[™] - Instant Voltage Verification

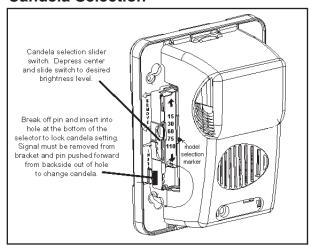


The access holes are provided in the back of the terminal block to allow the voltage to be measured directly without removing the device. Typically this would be done at the end of the line to confirm design criteria. Most measurements will be taken using the S+ and S- locations although access is provided to other locations. NOTE: Care should be taken to not short the test probes.

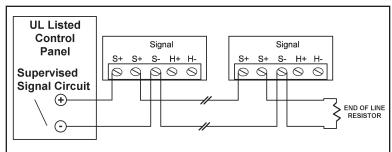
Switch Locations

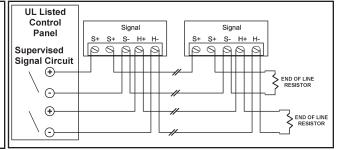


Candela Selection



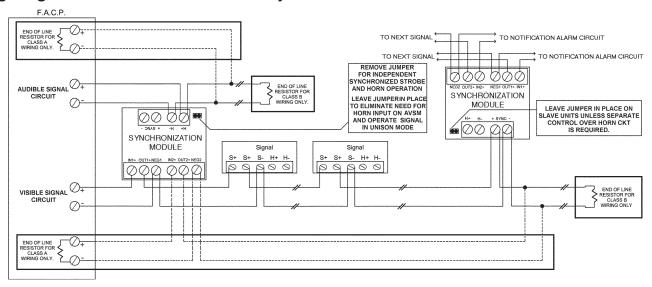
Conventional GES3/GEC3 Series Wiring Diagrams





GEC3/GES3 12 & 24 VDC S E R I E S

Wiring Diagram GE3 Series with Gentex Synchronization Module



Note: See Technical Bulletin 015 for proper synchronization module for application.

Note: When synchronizing the GE3 12VDC Series, the AVSM synchronization module MUST be used.

Architect & Engineering Specifications

The audible and/or visible signal shall be Gentex GE3 Series or approved equal and shall be listed by Underwriters Laboratories, Inc. per UL 1971 and/or UL 464. The notification appliance shall also be listed with Factory Mutual Listing Service (FM), the California State Fire Marshal (CSFM) and the Bureau of Standards and Appeals (NYC).

The notification appliance (combination audible/visible) shall produce a peak sound output of 100dBA or greater at 12VDC or 24VDC as measured in an anechoic chamber. The signaling appliance shall also have the capability to silence the audible signal while leaving the visible signal energized with the use of a single pair of power wires. Additionally, the user shall be able to select either continuous or temporal tone output with the temporal signal having the ability to be synchronized.

Unit shall be capable of being installed so that any unauthorized attempt to change the candela setting will result in a trouble signal at the fire alarm control panel.

The audible/visible and visible signaling appliance shall also maintain a minimum flash rate of 1Hz or up to 2Hz regardless of power input voltage. The appliance shall have an operating current of 55mA or less at 24VDC for the 15Cd strobe circuit and 106mA or less at 12VDC for the 15Cd strobe circuit.

The appliance shall be polarized to allow for electrical supervision of the system wiring. The unit shall be provided with a mounting bracket with terminals and barriers for input/output wiring and be able to mount to a single gang or double gang box or double workbox without the use of an adapter plate. The unit shall have an input voltage range of 16-33 volts with either direct current or full wave rectified power for 24VDC models or a voltage range of 8-17.5 volts for 12VDC models.

The appliance shall be capable of testing supervision without disconnecting wires. Also the appliance shall be capable of mounting to a surface back box. The unit shall also be able to verify voltage at the unit without removing unit.

24 units per carton 28 pounds per carton



Fire Protection Products Group • www.gentex.com 10985 Chicago Drive • Zeeland, Michigan 49464 616.392,7195 • 1.800,436.8391 • 616.392,4219 Fax Important Notice

These materials have been prepared by Gentex Corporation ("Gentex") for informational purposes only, are necessarily summary, and are not purported to serve as legal advice and should not be used as such. Gentex makes no representations and warranties, express or implied, that these materials are complete and accurate, up-to-date, or in compliance with all relevant local, state and federal laws, regulations and rules. The materials do not address all legal considerations as there is inevitable uncertainty regarding interpretation of laws, regulations and rules and the application of such laws, regulations and rules to particular fact patterms. Each person's activities can differently affect the obligations that exist under applicable laws, regulations or rules. Therefore, these materials should be used only for informational purposes and should not be used as a substitute for seeking professional legal advice. Gentex will not be responsible for any action or failure to act in reliance upon the information contained in this material.

551-0050-03