

# Indoor Access Control Keypad

# **SK-1011-SDQ**

1,000 Users, 1 relay

### Features:

- 1,000 Users. Codes may be 4~8 digits:
  - Output Form C relay, 1A@30VDC, 1,000 users
- Output can be programmed to activate for up to 99,999 seconds (nearly 28 hours)
- Super user code gives admin access to keypad
- Up to 50 (01~50) possible temporary visitor codes, which can be programmed for one-time or limited-time use (1~99 hours)
- Programmable egress input with optional warning alarm and delayed egress
- Real-time clock to auto-disable access at specific times
- Up to 50 (01~50) duress codes
- 12~24 VDC/VAC Auto-adjusting operation
- All features are programmed directly from the keypad:
  No need for an external programmer
- Indoor keypad
- Mounts to a standard single-gang back box (surface-mount back box included)
- · Durable and attractive stainless steel faceplate
- Tamper output: N.C. Dry contact, 50mA@24VDC max.











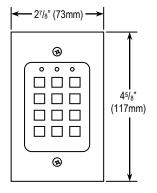


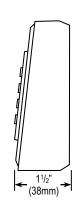






# **Dimensions:**





# **Specifications:**

Operating voltage		12~24 VDC/VAC	
	Standby	15mA	
Current draw (at 12VDC)	Keypress	30mA	
	Output 1 active	55mA	
	Total max current draw	90mA	
Output	#1 – Form C	1A@30VDC	
	Tamper	50mA@24VDC	
Egress input		N.O. Ground	
Operating temperature		-4°~158° F (-20°~70° C)	
Operating humidity		5~95% Non-condensing	
Dimensions (including back box)		4 <sup>5</sup> / <sub>8</sub> "x2 <sup>7</sup> / <sub>8</sub> "x1 <sup>1</sup> / <sub>2</sub> " (117x73x38 mm)	
Weight		6-oz (170g)	

SECO-LARM® U.S.A., Inc. 16842 Millikan Avenue, Irvine, CA 92606

Phone: (949) 261-2999 | (800) 662-0800 Fax: (949) 261-7326

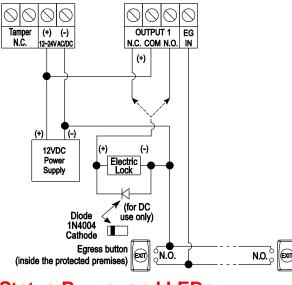
Website: www.seco-larm.com Email: sales@seco-larm.com





# Access

# **Quick Sample Wiring:**



# **Connection Terminals:**

Terminal	Description	
	Tamper switch output, N.C. contact,	
Tamper N.C.	max.50mA@24VDC. Connect to the N.C. 24-hour	
	protection zone of an alarm if needed.	
12~24	Connect to a 12~24 VAC/VDC power supply.	
VAC/VDC	Observe polarity.	
Output 1 N.C.	Output. NO/NC/COM, relay output, max. 1A@30VDC	
Output 1 COM		
Output 1 N.O.		
Egress In	N.O. Pushbutton contact to ground.	
Lyiess III	Press button to initiate door unlock output	

Additional egress buttons can be connected in parallel as needed

# Status Buzzer and LEDs:

#### Red LED

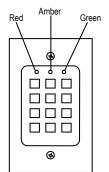
Illuminates when the door lock input has been inhibited.

#### **Amber LED**

Flashes to show the keypad status (see chart).

#### **Green LED**

Illuminates when any output is activated.



#### **LED Indicators**

	Red LED (Left)	Amber LED (Center)	Green LED (right)
Steady	Output inhibited	Programming mode	Output activated
Flashing	Output inhibit paused	Standby mode	_

#### **Keypad Sounds and Amber LED**

STATUS	BUZZER TONES	AMBER LED FLASHES
In programming mode		ON
Successful key entry	1 Beep	2 Flashes
Successful code entry	2 Beeps	2 Flashes
Unsuccessful code entry	5 Beeps	5 Flashes
DAP Jumper not replaced	Continuous beeps	Continuous flashes
In standby mode		1 Flash in 2-second intervals
Output relay active	1-Second beep	

## Also Available from SECO-LARM:

## **SK-1131-SPQ**

Illuminated Indoor Keypad

SK-1323-SDQ Sealed-Housing Keypad

Proximity reader

Weatherproof

Proximity reader

1,010 Users

2 Relays

available

- Backlit keys
- 1,200 Users
- 2 Relay



Weatherproof

- 110 Users
- 2 Relays
- Surface-mount



#### SK-1123-FDQ

SK-1123-SQ

Flush-Mount Outdoor Access Keypad

- Weatherproof
- 1,000 Users
- 2 Relays
- Flush-mount



SK-2323-SDQ

- Weatherproof
- 1,010 Users
- 2 Relays
- Proximity reader available



### **Proximity Cards or Keyfobs** (Sold in packs of 10)





PR-K1S1-A PR-K1K1-AQ

# SECO-LARM® U.S.A., Inc.

16842 Millikan Avenue, Irvine, CA 92606

Phone: (949) 261-2999 | (800) 662-0800 Fax: (949) 261-7326

Website: www.seco-larm.com Email: sales@seco-larm.com



